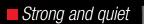


28 and 38 SERIES Maintenance Free Casters
The ultimate ergonomic solution



Easy to push/pull

Extended lead design for superior maneuverability

Maintenance free
















mobility. Sealed precision swivel bearing is maintenance free and significantly reduces push/pull force, keeping equipment operators safer and improving efficiency.

TYPICAL APPLICATIONS

- Automated guide vehicles Hand Push Carts
- **Towing Carts**
- Lean / JIT cart programs
- **Tow Line Applications**



28 Series

Extended swivel lead on 28 series casters reduce "push / pull" force and eliminate chatter in tow applications

Base Swivel Caster Number In Chart For rigid models change "S" to "R"at end of base caster number.



Standard Bearing: Precision Ball (28)

MOUNTING OPTIONS

Standard Plate

3/8"

Bolt

Attaching

POLYURETHANE TREAD MODELS

85 Shore A

CG-MAX EFFICIENC	Y W	HEEL	™ Oranç	je Roun	d Polyu	rethane on Aluminun
AN CELL	6	2	1250	71/2	21/2	28AN06228S
	8	2	1500	91/2	31/2	28AN08228S01
	8	2	1500	101/8	31/2	28AN08228\$
	85	Shore	A	Standard	d Bearing:	Precision Ball (28)

CG-MAX EFFICIENC	Y W	HEEL"	™ Maroo	n Roun	d Polyu	rethane on Aluminum
AX	6	2	1250	71/2	21/2	28AX06228S
	8	2	1500	91/2	31/2	28AX08228S01
	8	2	1500	10 ¹ /8	31/2	28AX08228S

Green Round Polyu	reth	ane Tr	ead or	Alumii	num	
PM PAUL	6	2	1250	71/2	21/2	28PM06228S
	8	2	1500	91/2	31/2	28PM08228S01
	8	2	1500	101/8	31/2	28PM08228\$
	95	Shore	Standard Bearing: Precision Ball (28)			











FEATURES

- Maintenance Free: Maintenance free swivel section. No lubrication ever needed
- Ergonomic Extended Lead: Extended lead is standard, improving ergonomics, reducing push / pull force
- Top Plate & Yoke Base: Cold formed from ¼" steel plate. Yoke base is notched for field installable 4-position swivel lock
- Legs: 1/4" steel, formed to increase strength and welded on inside and outside of yoke base
- Finish: All parts, except wheel, are zinc plated
- Axle: 1/2" diameter solid axle with lock nut

BEARING OPTIONS



Precision Ball (28) No lubrication required

ACCESSORIES

To order, add brake code below to end of model. Example: 28AN06228SFBK

Face brake Available for swivel models; field installable specify FBK





Hand operated field installable swivel lock order SL16000013A separately

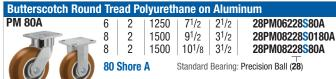
Specify TO for factory installed integral toe guard, available on swivel and rigid.



Base Swivel Caster Number In Chart For rigid models change "S" to "R"at end of base caster number.



POLYURETHANE TREAD MODELS CONTINUED



Yellow Polyurethane on Heavy Duty Iron										
PF	6	2	1500	71/2	21/2	28PF06228S				
	8	2	1500	91/2	31/2	28PF08228S01				
	8	2	1500	10 ¹ /8	31/2	28PF08228S				
	95	Shore	A	Standard	l Bearing	: Precision Ball (28)				

RUBBER TREAD MODELS

HODDEN THEAD MODELS										
X-tra Soft Flat Tread on Polypropylene										
xs	6 8 8	2 2 2	600 675 675	71/2 91/2 10 ¹ /8 Standard	21/2 31/2 31/2 31/2 d Bearing	28XS06228S 28XS08228S01 28XS08228S : Precision Ball (28)				
X-tra Soft Round To	read	on Po	lvnron	vlene						

X-tra Soft Round Tr	ead	on Po	lyprop	ylene		
XR	6	2	450	71/2	21/2	28XR06228S
	8	2	600	91/2	31/2	28XR08228S01
	8	2	600	10 ¹ /8	31/2	28XR08228S
				Standard	d Bearing	: Precision Ball (28)

т	NYLON MODE											
ı	INTEGIN MODE											
	Heavy Duty Glass Filed Nylon											
	DT CELL	6	2	1200	71/2	21/2	28DT06228S					
		8	2	1400	91/2	31/2	28DT08228S01					
		8	2	1400	101/8	31/2	28DT08228\$					
					Standard	l Bearing	: Precision Ball (28)					

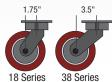


Heavier duty ergonomic design with extended leads for ease of movement and quiet mobility. Sealed precision swivel bearing is maintenance free and significantly reduces push/pull force, keeping equipment operators safer and improving efficiency.

TYPICAL APPLICATIONS

- Automated guide vehicles Hand Push Carts

- Towing CartsLean / JIT cart programs
- Tow Line Applications
- Warehouse Applications



Extended swivel lead on 38 series casters reduce "push / pull" force and eliminate chatter in tow applications

Base Swivel Caster Number In Chart For rigid models change "S" to "R"at end of base caster number.



MOUNTING OPTIONS

Standard Plate

Attaching 1 Bolt Size

61/4"

POLYURETHANE TREAD MODELS

CG-MAX EFFICIEN	CY W	HEEL	™ Oranç	je Roun	d Polyu	rethane on Aluminum		
AN	6	2	1250	71/2	21/2	38AN06228S		
	8	2	1500	91/2	31/2	38AN08228S01		
	8	2	1500	10 ¹ /8	31/2	38AN08228S		
	10	2	2500	12	31/2	38AN10228S		
	85	Shore	A	Standard Bearing: Precision Ball (28)				

CG-MAX EFFICIE	NCY W	HEEL'	™ Maro	on Roun	nd Polyu	rethane on Aluminum
AX	6	2	1250	71/2	21/2	38AX06228S
T	8	2	1500	91/2	31/2	38AX08228S01
	8	2	1500	101/8	31/2	38AX08228S
	10	2	2500	12	31/2	38AX102 <u>28</u> S
	85	Shore	A	Standard	d Bearing:	Precision Ball (28)







Maintenance





FEATURES

- Maintenance Free: Maintenance free swivel section. No lubrication ever needed
- Ergonomic Extended Lead: Extended lead is standard, improving ergonomics, reducing push / pull force
- Top Plate & Yoke Base: 5/16" HSLA steel plate. Yoke base is notched for field installable 4-position swivel
- Legs: 1/4" steel, formed to increase strength and welded on inside and outside of yoke base
- Finish: All parts, except wheel, are zinc plated
- Axle: 1/2" diameter solid axle with lock nut

BEARING OPTIONS



Precision Ball (28) No lubrication required

ACCESSORIES

To order, add brake code below to end of model. Example: 38AN06228SFBK

Face brake Available for swivel models: field installable specify FBK





Hand operated field installable swivel lock order **SL3000000** separately

Specify TO for factory installed integral toe guard, available on swivel and rigid.



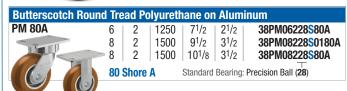
Base Swivel Caster Number In Chart For rigid models change "S" to "R"at end of base caster number.



Base Caster Number

POLYURETHANE TREAD MODELS CONTINUED

Green Round Polyurethane Tread on Aluminum										
PM	6	2	1250	71/2	21/2	38PM06228S				
7	8	2	1500	91/2	31/2	38PM08228S01				
	8	2	1500	101/8	31/2	38PM08228S				
	95	Shore	A	Standard Bearing: Precision Ball (28)						



Yellow Polyurethan	e on	Heav	y Duty	Iron				
PF	6	2	2000	71/2	21/2	38PF06228S		
J'II	8	2	2200	91/2	31/2	38PF08228S01		
and a	8	2	2200	101/8	31/2	38PF08228S		
	95	Shore	A	Standard Bearing: Precision Ball (28)				

NYLON MODELS

Trionix [™] High	Impact	Polyi	mer			
NX	6 8 8	2 2 2	2160 2160 2160	7 ¹ / ₂ 9 ¹ / ₂ 10 ¹ / ₈	2 ¹ / ₂ 3 ¹ / ₂ 3 ¹ / ₂	38NX06228\$ 38NX08228\$01 38NX08228\$
				Standard	d Bearing:	Precision Ball (28)











ALBION

the caster experts

www.albioninc.com
Toll Free: 800.835.8911



THE GLOBAL LEADER
IN CASTERS AND WHEELS.